



Simpolo Vitrified Pvt. Ltd.

Old Ghuntu Road, MORBI - 363 642. Gujarat, INDIA. Tele.: +91 2822 242122, 241622, 243622, Fax: +91 2822 243122, E-mail: tiles@simpolo.net

MUMBAI Simpolo Gallery, Unit No.: 203, 2nd Floor, Morya Land Mark 2, Link Road, Andheri (W), Mumbai - 400 053. Tele.: +91 22 40167131, E-mail: mumbai@simpolo.net

AHMEDABAD

First Floor, 103, Sumel - 2, Near Gurudwara, S. G. Highway, Bodakdev, Ahmedabad - 380 054. Tele.: +91 79 40037222, +91 79 40052220, E-mail: ahmedabad@simpolo.net

DELHI Simpolo House, C-1, South City-1, Gurgaon - 122 001. Haryana. Tele.: +91 124 4278820, E-mail: delhi@simpolo.net

COCHIN 33/2380 A-A1 NH Bypass, Vysali Bus Stop, Chakkaraparambu, Cochin - 682 032. Mob.: +91 9349339938, Fax: +91 4844037118, E-mail: cochin@simpolo.net

KOLKATA Ground Floor, DB - 52, Salt Lake City, Sector 1, Kolkata - 700 064. (W.B.) Mob.: +91 90733 53728, E-mail: kolkata@simpolo.net

www.simpolo.net | Toll Free No.: 1800-233-2223







COPOS_& ^m GRANOS COLLECTION - 2019

STONES NATURAL FRAGMENTS

A multitude of different kinds of sedimentary rock can be found in the natural world, made of fragments of several materials and minerals. Copos and Granos emulates this heterogeneous mix, highlighting the beauty of the tiny pebbles trapped in the rock. A large format surface that integrates the thoroughness of every little detail.







Our exploration

At Simpolo, Our source of inspiration is often nurtured by travelling and exploring through the wonders of the land. It is there that we find the essence of our inspiration. This new collection unites depth and simplicity, naturalness and mysticism, density and exquisite. The memories of the exploration becomes an ode to the beauty in any of the spaces. Because when nature speaks, spaces transform themselves into the life which we dream of.







White



Grey



Black

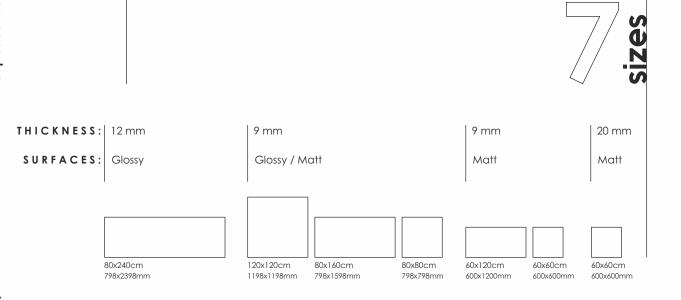



Sahara

Crema

Coffee







Copos

Natural materials in a pure state like granite inspire the surface of Copos. Warm colors depict a conglomerate rock pattern evocative of newly quarried stone, with an elegant bush-hammered texture that conveys the features of honed stones applied to the decoration of spaces. Copos sums up the charm and variety of nature merged with the latest style and trends.



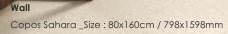


THICKNESS:9mm



Copos collection

Copos Grey _Size : 80x80cm / 800x800mm



Floor

Copos Sahara _Size : 80x160cm / 798x1598mm Copos Crema _Size : 80x160cm / 798x1598mm





Copos collection




Floor Copos White _Size : 60x60cm / 600x600mm

Table Top Copos Nero _Size : 80x240cm / 798x2398mm

THICKNESS:9mm

SURFACE:Glossy



Floor Copos Coffee _Size : 60x120cm / 600x1200mm


Copos collection

Wall

Floor

Copos White _Size : 80x80cm / 798x798mm

Copos Grey _Size : 80x80cm / 798x798mm



Copos collection

THICKNESS: 9 mm

Wall

Copos Black _Size : 80x160cm / 798x1598mm

Floor


Copos Grey _Size : 80x160cm / 798x1598mm



Copos collection







<u>Granos</u>

Less is more. Textural looks are still a popular way of bringing a modern minimalist appeal to living spaces.

Granos is a collection with a subtle relief pattern, available in a choice of large formats. Conceived to lend a sense of continuity and added spaciousness to rooms.



Granos collection

Floor

Granos Cemento _Size : 120x120cm / 1198x1198mm

Counter Top

Copos White _Size : 120x240cm / 1198x2398mm



SURFACE: Glossy

THICKNESS:9mm / 12mm



THICKNESS:9mm SURFACE:High Glossy

Wall

Granos White _Size : 120x240cm / 1198x2398mm

Granos Verde _Size : 120x240cm / 1198x2398mm

Floor

Granos Verde _Size : 120x240cm / 1198x2398mm

THICKNESS:9mm

SURFACE: Matt



Counter Top

Granos Tobaco _Size : 120x240cm / 1198x2398mm

Floor Granos Sahara _Size : 120x120cm / 1198x1198mm SURFACE: Glossy

THICKNESS: 9 mm / 12 mm


Granos collection

Wall Granos Crema _Size : 120x120cm / 1198x1198mm

Floor Granos Tobaco _Size : 120x120cm / 1198x1198mm

THICKNESS:9mm

SURFACE: Matt



26







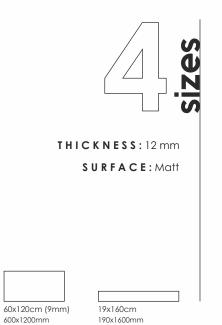
1.022			
1000	die di	1	

80x160cm 800x1600mm

Riser	

60x202cm

600x2020mm




190x1600mm

Copos Step & Riser

Copos step & riser has forcefully burst into our lives once again as a trend in interior design and decoration. Simpolo renews these surfaces with architectural shades of colors.

Simpolo updates this familiar design with an innovative revamped air, and it is composed of mineral shades together with other timeless and neutral ones.





Copos step & riser

Step & Riser Copos Grey _Size : 30x120cm / 300x1200mm

Floor

Copos Grey _Size : 60x60cm / 600x600mm



SURFACE:Matt

THICKNESS: 12 mm



30x202cm / 300x2020mm 30x160cm / 300x1600mm



Copos Crema Step



60x202cm / 600x2020mm



80x160cm / 800x1600mm





<u>Copos Crema Riser</u>



80x240cm / 798x2398mm



80x160cm / 798x1598mm



120x120cm / 1198x1198mm



60x120cm / 600x1200mm



80x80cm / 798x798mm



60x60cm / 600x600mm

Copos Sahara

Copos





30x160cm / 300x1600mm



<u>Copos Sahara Step</u>



60x202cm / 600x2020mm



80x160cm / 800x1600mm

19x160cm / 190x1600mm



60x120cm / 600x1200mm (9mm)

<u>Copos Sahara Riser</u>





80x240cm / 798x2398mm



80x160cm / 798x1598mm



120x120cm / 1198x1198mm



60x120cm / 600x1200mm



80x80cm / 798x798mm



60x60cm / 600x600mm

Copos White

Copos



80x240cm / 798x2398mm



80x160cm / 798x1598mm



120x120cm / 1198x1198mm



60x120cm / 600x1200mm



80x80cm / 798x798mm



60x60cm / 600x600mm

Copos Coffee



30x160cm / 300x1600mm



Copos Coffee Step



60x202cm / 600x2020mm



80x160cm / 800x1600mm

19x160cm / 190x1600mm



60x120cm / 600x1200mm (9mm)

Copos Coffee Riser





30x160cm / 300x1600mm



Copos Grey Step



60x202cm / 600x2020mm



80x160cm / 800x1600mm

19x160cm / 190x1600mm



60x120cm / 600x1200mm (9mm)

Copos Grey Riser



80x240cm / 798x2398mm



80x160cm / 798x1598mm



120x120cm / 1198x1198mm



60x120cm / 600x1200mm



80x80cm / 798x798mm



60x60cm / 600x600mm

Copos Black

Copos



30x160cm / 300x1600mm



Copos Black Step



60x202cm / 600x2020mm



80x160cm / 800x1600mm

19x160cm / 190x1600mm



60x120cm / 600x1200mm (9mm)

Copos Black Riser





120x240cm / 1198x2398mm



120x120cm / 1198x1198mm



60x120cm / 600x1200mm

Granos White



120x240cm / 1198x2398mm



120x120cm / 1198x1198mm



60x120cm / 600x1200mm

<u>Granos Tobacco</u>





120x120cm / 1198x1198mm



Granos Crema

Granos



120x240cm / 1198x2398mm



120x120cm / 1198x1198mm



60x120cm / 600x1200mm

<u>Granos Sahara</u>





120x240cm / 1198x2398mm



120x120cm / 1198x1198mm



60x120cm / 600x1200mm

Granos Cemento



120x240cm / 1198x2398mm




120x120cm / 1198x1198mm



60x120cm / 600x1200mm

Granos Nero



120x240cm / 1198x2398mm



120x120cm / 1198x1198mm



60x120cm / 600x1200mm

Granos Verde

41

Installation Suggestions



Traditional Floor Laying

Laying SIMPOLO SCS requires similar laying conditions to those required for traditional formats. Requires the adhesive to be applied both on the setting bed and on the back of the tile.

SIMPOLO Tiles for flooring require the following conditions:

- A flat surface
- Clean and free from dust, scraps and any lumps of cement;
- The setting bed must be uniform and have already undergone the drying shrinkage process;
- Repair of any cracks:
- Any uneven parts on the surface must be filled with suitable levelling compounds.

INSTRUMENTS REQUIRED

- Cement-based powder adhesive for full spread
- 3x3mm square toothed trowel and 15mm round toothed trowel:
- Frame with suction cups for handling or double suction cups;
- Non-bounce plastic mallet 170x370mm;
- Levelling system: base clip + wedge + pliers.

Processing stages

BONDING TO THE FLOOR

1) Ensure that the surface to be covered is solid, flat and free from dust and oil/grease.

2) Use the adhesives described above mixed according to the specifications indicated in the technical data sheet of the chosen adhesive

3) Spread the adhesive onto the surface to be covered with a 15mm round toothed trowel across an area of 5/10 cm more than the dimensions of the Tile.

4) With the tile in a vertical position on the handling frame, spread the adhesive onto the back of the slab with a 3x3mm square toothed trowel.

5) Using the frame with suction cups, bring the tile into a horizontal position and lay it.

6) To guarantee uniform bonding of the slab, the special 170x370mm non-bounce plastic mallet must be used, tapping from the middle towards the edges so as to remove any air pockets between the back of the tile, the adhesive and the surface to be tiled

7) Using the levelling system.

LEVELLING SYSTEM

The levelling system aims to guarantee perfectly levelled floors simply and quickly, eliminating any unevenness between the tiles. The levelling system is strongly recommended for laying SIMPOLO Tiles.

- Instruments required
- Base clip:
- Wedge;
- Adjustable pliers for installing floors/wall tiles.

Application of the levelling system

Positioning the base clip:

a) After spreading the adhesive, insert the base clip below the SIMPOLO tile on the 4 sides.

b) Depending on the format of the tile, position one or more supports for each side of the tile.

c) Position the tile.

Inserting the wedge:

a) Insert the wedge in the slot of the support, taking care not to exceed the breaking point. b) To make inserting the wedge easier, it is recommended to use the adjustable pliers. Removing the support:

a) Once the adhesive has dried, the protruding part of the support can be separated from the base clip by tapping with your foot in line with the joint.

GENERAL ADVICE FOR GROUTING

Pay attention while choosing joint sealants: check the technical sheets, choose them shade matched and follow carefully the recommended cleaning times, as many new generation coloured sealants contain plaments and additives that can be very strong. For polished/glossy surfaces do not use epoxy grouts or synthetic based flexible mortars (Flexfughe) and do not add additives/latexes to the grout, as they make the removal of residues with standard detergents very difficult. However, should you decide to use them, it is recommended to make a previous test off site

Cleaning And Maintenance

Introduction

All SIMPOLO materials are easy to clean and maintain. Regular cleaning highlights the aesthetic features of the material and gives the floor an exceptional shine.

Initial Cleaning

The initial cleaning done immediately after the flooring laid is of essential importance for removing all mortar, adhesives and epoxy residues that may be left in the joints. In this initial phase, we recommend that you use an acid product such as DETERDEK, in a 1:5 concentration. Rub

Maintenance And Care

Thanks to the characteristics of the production process (high firing temperature, raw materials of great quality, sinterizing process), the surface of SIMPOLO material is waterproof (the water absorption is minimum). Therefore the dirt cannot penetrate but it is necessary to remove it from the surface. For this procedure do not use detergents containing waxes or waxing products, in order to avoid the

General Recommendations

For commercial and heavily used surface areas such as airports, hospitals, supermarkets, and any public spaces with heavy foot traffic which are thus subject to considerable soiling, it is necessary to use automatic cleaning machines with suction of the washing liquids. This allows not only deep cleaning, but also the continuous removal of liquids containing substances that cause

soiling, thus preventing the formation of films which are very difficult to remove. Any detergent on the market can be used in the desired concentration for cleaning the high

Matt Materials

For these materials, after completing the steps described in the section "Initial Cleaning", you only need to clean the floor with hot water containing small quantities of an alkaline detergent such as FILA CLEANER in a concentration 1:200. On these types of surface it is not



energetically to obtain the maximum cleaning. After washing the floor, which is just as important, rinse thoroughly with plenty of water to remove all traces of the detergent used. These steps are recommended for all SIMPOLO collections.

forming of greasy layers; for choosing the most appropriate detergent refer to the following chapters. After the installation of floors, particularly of those made with polished materials, the surfaces should be adequately protected with particle board or other suitable materials in order to protect them from dirt and on-site processing. This prevents damage caused by subsequent processing.

technology sinterized SIMPOLO products, with the exception of HYDROFLUORIC acid (HF) or its compounds, according to UNI-EN 176 standards. In order to keep costs limited and speed up maintenance operations, the concentration of the detergent must always be as low as possible. For raised floors we suggest to choose bright or polished surfaces in large sizes: these materials can be dry cleaned or with the minimum use of liquids. After the floor is laid it is necessary to make a very accurate initial cleaning with proper products.

advisable to apply a waterproofing product: the absence of porosity causes the waterproofing agent to deposit on the surface in an uneven way and to have unpleasant aesthetic effects

Technical Specification

CHARACTERISTIC	STANDARD AS PER ISO13006:2012/ EN14411 Gr.Bla	STANDARD AS PER IS15622:2017 Gr.Bla	MEAN VALUE OF SIMPOLO	TEST METHOD
Regulatory Properties				
Deviation in Length and Width	±0.50 %	±0.10 %	±0.10 %	ISO 10545-2 & IS 13630-1
Deviation in Thickness	±5.0 %	±5.0 %	± 4.0 %	ISO 10545-2 & IS 13630-1
Straightness in Side	±0.50 %	±0.10 %	±0.10 %	ISO 10545-2 & IS 13630-1
Rectangularity	±0.60 %	±0.10%	±0.10 %	ISO 10545-2 & IS 13630-1
Surface Flatness Central Curvature	±0.50 %	±0.50 %	±0.10%	ISO 10545-2 & IS 13630-1
Surface Flatness Edge Curvature	±0.50 %	±0.50 %	±0.10%	ISO 10545-2 & IS 13630-1
Surface Flatness Warpage	±0.50 %	±0.50 %	± 0.10 %	ISO 10545-2 & IS 13630-1
Surface Quality	>95% defects free	>95% defects free	>95% defects free	ISO 10545-2 & IS 13630-1
Small Color Difference	N.A.	N.A.	N.A.	ISO 10545-16
Glossiness (With Nano Polished)	As per Manufacturer	As per Manufacturer	> 90° **	Gloss Meter 60°
Glossiness (Without Polished)	As per Manufacturer	As per Manufacturer	7°< Gloss <14°**	Gloss Meter 60°
Glossiness (Satin Finished)	As per Manufacturer	As per Manufacturer	15°< Gloss <25°**	Gloss Meter 60°
Structural Properties			10 \$ 01033 \$20	01033 1410101 00
Water Absorption	≤0.50 %	≤0.080 %	≤0.050 %	ISO 10545-3 & IS 13630-2
Bulk Density				DIN51082 & IS 13630-3
Massive Mechanical Properties —	>2.00 g/cc	Min. 2.20 g/cc	>2.28 gm/cc	DINJ1002 & IJ 13030-3
Modulus of Rupture (For 9mm,10mm & 12mm)	Min. 35.0 N/mm²	Min. 35.0 N/mm ²	Min. 37.0 N/mm ²	ISO 10545-4 & IS 13630-6
, Modulus of Rupture (For 16mm & 20mm)	Min. 35.0 N/mm ²	Min. 35.0 N/mm ²	Min, 42.0 N/mm ²	ISO 10545-4 & IS 13630-6
Breaking Strength Thickness ≥7.5	Min. 1300.0 N	Min. 1300.0 N	Min. 1600 N	ISO 10545-4 & IS 13630-6
Breaking Strength Thickness ≥7.5(For 10mm & 12mm)	Min. 1300.0 N	Min. 1300.0 N	Min. 2000 N	ISO 10545-4 & IS 13630-6
Breaking Strength Thickness ≥7.5(For 16mm & 20mm)	Min. 1300.0 N	Min. 1300.0 N	Min. 7500 N	ISO 10545-4 & IS 13630-6
Surface Mechanical Properties ——				
MOH'S Hardness	Min. 6	Min. 5	Min. 7***	EN 101 & IS 13630-13
Deep Abrasion Resistance	Max. 175 mm³	Max. 140 mm ³	Max. 132 mm³	ISO 10545-6 & IS 13630-12
Thermal Hygrometric Properties ——				
Moisture Expansion	Max. 0.6 mm/m	Max. 0.02 mm/m	NIL	ISO 10545-10 & IS 13630-3
Thermal Expansion(COE) at 100°C	As per Manufacturer	Max. 6.0 x 10-6	Max. 6.0 x 10-6	ISO 10545-8 & IS 13630-4
Thermal Shock Resistance	Min. 10 Cycle	Min. 10 Cycle	Min. 10 Cycle	ISO 10545-9 & IS 13630-5
Impact Resistance(COR)	As per Manufacturer	Min. 0.55	Min. 0.55	ISO 10545-5 & IS 13630-14
Frost Resistance	As per Manufacturer	As per Manufacturer	Frost Proof	ISO10545-12 & IS 13630-10
Chemical Properties				
Resistance to Staining Unglazed	As per Manufacturer	Min Class II	Min.Class 4/Min. Class II	ISO 10545-14 & IS 13630-8
Resistance to Household Chemicals & Swimming PoolSalts Unglazed	Min. Class UB	As per Manufacturer	Min. Class UB/Min. Class A	ISO 10545-13 & IS 13630-7
Resistance to Low Concentrate Acid and AlkalisUnglazed	As per Manufacturer	As per Manufacturer	Min. Class ULB****/ Min. Class A****	ISO 10545-13 & IS 13630-7
Resistance to High Concentrate Acid and AlkalisUnglazed	As per Manufacturer	As per Manufacturer	Min. Class UHB****/ Min. Class A****	ISO 10545-13 & IS 13630-7
Safety Properties ————				
Skid resistance(DCOF-DRY)	As per Manufacturer	As per Manufacturer	>0.40	ISO 10545-17
Slip resistance(DCOF)(R Value)#	As per Manufacturer	As per Manufacturer	N.A.	ISO 10545-17
Fire Resistance	As per Manufacturer	As per Manufacturer	Fire Proof	N.A.

** Gloosiness 90 % with nano technology *** Without nano technology (Unpolished Vitrified tiles)

Depending on Application area (low or high intensity of trafic) **** Except Hydrofluoric Acid & it's compound

As per customer requirement

Packing Details

PRODUCT	SIZE	ACTUAL SIZE	THICKNESS	TILES / BOX	COVERAGE AREA / BOX	
	80x240cm	798x2398mm	12mm	1 pcs.	1.92 sq. mtr.	20.66 sq. ft.
	80x160cm	798x1598mm	9mm	2 pcs.	2.55 sq. mtr.	27.45 sq. ft.
SIMPOLO	120x120cm	1198x1198cm	9mm	2 pcs.	2.87 sq. mtr.	30.89 sq. ft
TILES	80x80cm	798x798mm	9mm	3 pcs.	1.92 sq. mtr.	20.66 sq. ft.
	60x120cm	600x1200mm	9mm	2 pcs.	1.44 sq. mtr.	15.50 sq. ft.
	60x60cm	600x600mm	9mm	4 pcs.	1.44 sq. mtr.	15.50 sq. ft.
	60x60cm	600x600mm	20mm	2 pcs.	0.72 sq. mtr.	7.75 sq. ft.
	30x202cm	300x2020mm	12mm	3 pcs.	1.82 sq. mtr.	19.57 sq. ft.
STEP	30x160cm	300x1600mm	12mm	4 pcs.	1.92 sq. mtr.	20.66 sq. ft.
	30x120cm	300x1200mm	12mm	3 pcs.	1.08 sq. mtr.	11.63 sq. ft.
	60x202cm	600x2020mm	12mm	2 pcs.	2.41 sq. mtr.	25.94 sq. ft.
RISER	80x160cm	800x1600mm	12mm	2 pcs.	2.56 sq. mtr.	27.52 sq. ft.
RIJER	60x120cm	600x1200mm	9mm	2 pcs.	1.44 sq. mtr.	15.50 sq. ft.
	19x160cm	190x1600mm	12mm	4 pcs.	1.21 sg. mtr.	13.08 sq. ft.

Simpolo Gallery

AHMEDABAD

SIMPOLO GALLERY First Floor, 103, Sumel - 2, Nr. Gurudwara, S.G. Highway, Bodakdev Ahmedabad - 54 Mob.: +91 79 40037222

BANGALORE

SIMPOLO GALLERY #79 /1 & 144 /1-9. Kalkere Main Road. Horamavu Village, Banglore - 560 043. Tele.: +91 80 65462222, 65363333 Mob.: +91 99002 31333

BHOPAL

SHRI GORAJI MARBLE Plot No 91 - A, Airport Main Road, Near SBI Bank, Bhopal. Mob.: +91 84629 40479 +91 81093 44201

CHENNAI

I. K. CLASSIVA 867, Poonamallee High Road, Opp. Kilpauk Police Station, Before Sangam Theatre Kilpauk Chennai - 600.010 Mob.: +91 98404 61888 / +91 99402 52706

DHULIYA

VIRAJ CERAMICS 87/6, Opp. Hotel Sheetal, Parola Road, Balapur, Dhule - 424 001 Mob.: +91 98501 80401

GOA (Margao)

SILVER TRADE LINKS Shop No.17, Desai Resi. & Com. Complex, Dongorwado, Nr. Nehru Stadium, Fatorda, Margao - Goa. Tele.: +91 832 2741160 Mob.: +91 93723 34339

HUBLI

KOLIWAD MARBLE AND GRANITE Near Manickbag Showroom P.B. Road, Vidhyanagar, Hubli Tele.: +91 836 2372580 / 4252580

JAIPUR

GUPTA TILES 76, Rathi Nagar, Gajsinghpura, Gopalpura Bypass Jaipur, Rajasthan Mob.: +91 94133 84900

KALABURAGI

SIMPOLO Sy. No. 71 Bilgundi Gardens, Behind Kharge Petrol Pump, Sedam Ring Road Circle,

Kalaburagi - Karnataka. Mob.: +91 89709 41000

MUMBAI

SIMPOLO GALLERY Unit No.: 203, 2nd Floor, Morva Land Mark 2, Near Infinity Mall, Link Road, Andheri (W), Mumbai - 400 053 Tel.: +91 22 40167131

NEPAL

JJ MARBLE HOUSE G.P.O Box No. 56, 14/389, Tokha Road, Kathmandu, Nepal. Ph: +977 14381218

NASHIK THE CERAMIC STUDIO Shop No.18, Business Bay, Shrihari Kute Marg, Tidke Colony, Mumbai Naka,

Nashik - 422 002.

PALAKKAD

M/S. K A V. SHAIK ROWTHER 31/671 Market Road, Palakkad - 678 014, Kerala. Tele.: +91 491 2502301, 2537771

AGRA

(SIMPOLO GALLERY) NH. 2, Mauja Kuberpur, Near Reliance Petrol Pump Tehsil Etmadpur, Agra. Mob.: +91 99971 77711

BARODA

SIMPOLO MARKETING 29. Dhanlaxmi Complex Opp. Manglaya Hall Near Airport Char Rasta. Harni Road, Baroda. Mob.: +91 99749 60603

BHUBANESWAR

CERAMIC WORLD 602, Rasulgrah, Opp. Kochilei Market, Cuttack Road, Bhubneswar Mob.: +91 92384 99102

COCHIN

SIMPOLO GALLERY 33/2380 A-A1, NH Bypass Vvasali Bus Stop, Chakkraparambu Cochin - 682 032 Mob : +91 93493 39938

DEHRADUN

AARAMBH CERAMICS #241/2, First Floor, GMS Road, Near Ballupur Chowk, Satya Vihar Ballupur, Dehradun, Uttarakhand-248006 Mob.: +91 72520 02000

GURGAON

Simpolo House, C-1, South City,

SIMPOLO GALLERY

HYDERABAD

CERAMIC INC.

JAORA

30. Industrail Area.

Jaora (M.P.).

KOLHAPUR

ARAVALI CERAMICS COMPANY

Gurgaon - 122 001. Tele.: +91 124 4278820

Solanki Plaza, 8-2-293/K/307, Kamalapuri Colony, Opp. Green Bawarchi Hotel, Hyderabad - 500 073. Tele.: +91 40 23334040 Mob.: +91 90000 18041

SHUBH MARBLE AND GRANITE,

Mob.: +91 98275 62933

CHANDWANI CERAMIC Opp. Hotel Shivtara, Kolhapur Sangli Road Shirioli Plot No.65/6, Shrioli. Tele.: +91 98220 42900

Mob.: +91 88477 88888

AURANGABAD

VIJAY HOUSE OF FLOORINGS 9, Aimera Tower Below Bank of Baroda, Garkheda, Aurngabad - 431 005. Mob · +91 92724 84848

BHAVNAGAR

H. F. INTERIORSS Plote No.36, "Anigney", Ground Floor, Beside D.B. Bath , Nr. Kaliyabid Water tank, Opp. Victoriya Park, Bhavnagar. Tele.: +91 278 2560215 / 16 Mob.: +91 99099 93244

CHIKHLI

PRUTHVI ENTERPRISE Chikhli Bilimora Road, Chikhli, Dist. Navsari. Tele.: +91 2634 231200 Mob.: +91 98251 79455

CUTTACK

CERAMIC SALES CORPORATION Plot No.1650/2792, Gopalpur, NH - 5 Cuttack - 753 001 Mob : +91 92384 99114

GANDHIDHAM

SIMPOLO GALLERY Sec. 1-A, Plot 91, First Floor, Gandhidham (Kutch). Mob.: +91 94267 37808

HIMMATNAGAR

CERAMIC GALLERY Sankalp Complex Samlaji Highway, Near Collage, Motupura, Himmatnagar. Mob.: +91 99798 93772, +91 99798 75772

INDORE

PARAG Race Course Road. Indore. Fax: +91 731 2547598 Tele.: +91 731 2535659 / 60

JODHPUR

SUN - DEEP TILES E-73, Kalptaru Shopping Center, Shastri Nagar, Jodhpur - 342 001. Mob.: +91 96720 11000

KOLKATA

SIMPOLO GALLERY Ground Floor, D.B.52, Salt Lake City, Sector 1 Kolkata - 700 064. Mob.: +91 90733 53728

NEW DELHI

TECHNO STONE Khasra No. 12, Fatehpur Beri, Chattarpur Mandir Road Opp. Narayani Devi Charifable Dispnsary & Canara Bank, New Delhi - 110 074. Tele.: +91 11 65456660

PUNE

SRI PARAM MARKETING Vasant Vastu, Ground Floor Near Saubhagya Mangal Karyalay, Near City International School, Maharshi Nagar, Pune - 37 Mob.: +91 90280 11200 / 300

RAJKOT

SIMPOLO GALLERY Govardhan Society, Opp. Hill Burg App., Nr. Golden Super Market, Vidhyakunj Main Road, Rajkot. Mob.: +91 78744 74448

Satna

MAHALAXMI TILES Gandhi Chowk, Satna. (M.P.) Mob.: +91 94247 62988

SRI GANGANAGAR

PHOOL CHAND MILL STORE Lakkar Mandi, Ganesh Talkies Road, Sri Ganganagar. Mob.: +91 94140 88743, +91 97828 44424

TIRUPUR

NANDHI PIPES No.39, Vignesh Nagar, Kaikattipudur, Tirupur Main Road, Avinashi - 641 654. Tele.: +91 4296 275740 Mob.: +91 94432 83885

TRICHY

SHRI RANGA AGENCIES Shri Ranga Towers, No. 9, Royal Road , Cantonment, Trichy. Tele.: +91 431 2415751

CUSTOMER CARE

Toll Free: 1800 233 2223 Cell: +91 75748 62982 / 83 Email: customercare@simpolo.net

RANCHI

PINK CITY MARBLE Piska More, Ratu Road, Ranchi - 834 005. Mob.: +91 94313 51883, +91 94311 70475

Sangamner

CERAMIC CENTER Opp. Barf Karkhana, Mathurabai Nagar, Kasara Dumala, Akola Road, Sangamner. (M.H.) Mob.: +91 95616 13633

Secunderabad

CERAMIC INC. HNO#4/70/37, Adarsh Nagar, Nagole, Hyderabad. Tele.: +91 40 65694040 / 5050

THRISSUR

CLASSIC SANITARY EMPORIUM Br. Classic Buildware, 11/ 479-A, Kolothumpady, Irinjalakuda, Thrissur, Kerala. Mob.: +91 98472 10693

TRIVANDRUM (Kerala)

TARA SANITARY WARES AND TILES Goodwill Tower, Pattom Plamoody Road, Pattom, Trivandrum, Kerala - 695 004. Mob.: +91 9447055212

RATLAM

CERAMIC CRAFT 17, College Road, Ratlam. (M.P.) Mob.: +91 94251 03719

Sangli

VARDHMAN ENTERPRISE 213, Sangli Kolhapur Road, Opp. Hyundai Showroom, Sangli-Ankali. Tele::+91 233 2422022 / 20 Mob::+91 90110 93588, +91 89830 93588

SURAT

SIMPOLO IMPEX 10 & 11, Shivam Complex, Nr. State Bank of India, Opp. Vijay Sales, Rander Road, Surat. Tele.: +91 261 2760787 Mob.: +91 98257 66254, +91 99796 18009

THRISSUR

MODERN SANITARY Chettpuzha, Building, Kuruppam Road, Thrissur, Kerala. Mob.: +91 487 2442507, 3290468

Our Representative

AMRITSAR	+91 72280 10183	GUWAHATI	+917434851076	KOLAHAPUR	+91 93260 08009
AGRA	+91 72499 03888	GHAZIABAD	+91 72289 53030	LUCKNOW	+91 93369 95222
AHMEDABAD	+91 99980 23911	GWALIOR	+91 85179 74222	ludhiana	+91 99888 06328
AURANGABAD	+91 86981 16989	GOA	+91 93702 84099	MANGALORE	+91 93412 99684
Bhatinda	+91 85951 97548	HIMACHAL	+91 74348 51096	MORBI	+91 99980 23914
BANGALORE	+91 93411 69424	HISAR	+91 75748 62785	MUMBAI	+91 96198 12453
BARODA	+91 99989 51003	HARYANA	+91 93151 11717	NASIK	+91 95791 54555
BHOPAL	+91 93030 23222	HALDWANI	+91 75748 62986	NAGPUR	+91 93734 64002
Bhubaneswar	+91 99256 23322	HARIDWAR	+91 75748 62729	PUNE	+91 74348 51112
BHUJ	+91 97252 40551	HUBLI	+91 93798 32244	PATNA	+91 79032 18106
BIKANER	+91 74348 51099	INDORE	+91 93000 97056	ROHTAK	+91 72530 92929
BILASPUR	+91 95222 23979	AMMU & KASHMIR	+91 75748 62776	RANCHI	+917360066902
CHANDIGARH	+91 93179 95222	JALANDHAR	+91 93570 32211	RAIPUR	+91 95222 23980
CALICUT	+91 75748 62674	JABALPUR	+91 93298 27222	RAJKOT	+91 99980 23910
COCHIN	+91 93493 39938	JAIPUR	+91 74348 51097	SURAT	+91 95588 14899
CHENNAI	+91 70944 74180	JODHPUR	+91 95879 25005	SILIGURI	+91 90733 53733
COIMBATORE	+91 72280 10185	KARNAL	+91 75748 62793	TRISSUR	+91 93877 12233
DELHI (N/W)	+91 74348 51091	KOLKATA	+91 90733 53728	TIRUNELVELI	+91 70944 74181
DELHI (S/E)	+91 93132 62007	KANPUR	+91 74348 51095	UDAIPUR	+91 74348 51100
DEHRADUN	+91 93586 66607	Kannur/Kasargo	+91 93886 46777	VIJAYAWADA	+91 93466 08791
GURGAON	+91 99533 50368	KOTTAYAM	+91 70960 33349	VISAKAPATNAM	+91 93966 35554